An Introduction to **Student Ratings of Instruction**



Diagnostic Feedback

The SRI starts by asking the right questions

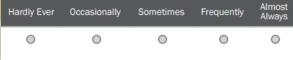
Students are asked for ratings in four areas

Students rate how much progress they made on learning objectives that you have chosen as relevant to your course. These are broad learning objectives that cover all the specific learning outcomes you might have in a course.

No Apparent Progress Progress Substantial Progress

One of the progress Pro

Students indicate how often they observed certain teaching methods.
These teaching methods represent best practices and theories for teaching in college.



Students are also asked about their motivation, background preparation, work habits, and perceived course difficulty.

As a rule, I put forth more effort than other students on academic work.

Definitely	More False	In Between	More True	Definitely
False	than True		than False	True
0	0	0	0	0

And students provide "overall ratings" of the instructor and the course as a measure of general satisfaction.

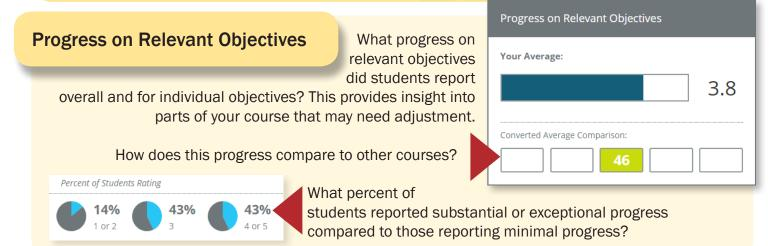
Overall, I rate this course as excellent.

Definitely False	More False than True	In Between	More True than False	Definitely True
0	0	0	0	0

Faculty Report



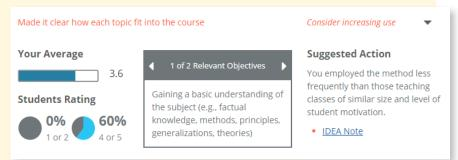
Your individual course report provides detailed data from student feedback, and it also consolodates and analyzes the data to provide you with ways to reflect on, and improve, the instruction and student learning in your course through several components.



Formative Feedback

The report suggests which teaching methods are best aligned with your relevant learning objectives and provides resources for ways of

using these teaching methods in your next class.



Overall Ratings

Students' ratings of the instructor and course are presented along with the ability to compare ratings to other groups.



Course and Student Characteristics

Student characteristics such as motivation and preparation are reported along with course characteristics such as class size.

These factors are used to create adjusted scores which control for factors beyond an instructor's control.

3.6

View: Adjusted Averages